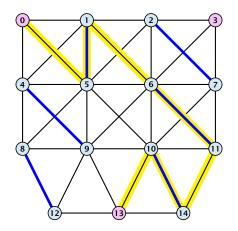
### Definitions.

- Given a matching M in a graph G, a vertex that is not incident to any edge of M is called a free vertex w.r..t. M.
- ► For a matching *M* a path *P* in *G* is called an alternating path if edges in *M* alternate with edges not in *M*.
- An alternating path is called an augmenting path for matching M if it ends at distinct free vertices.

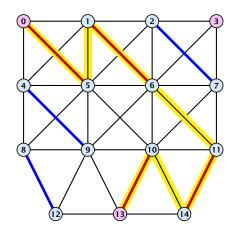
### Theorem 1

A matching M is a maximum matching if and only if there is no augmenting path w. r. t. M.

# **Augmenting Paths in Action**



# **Augmenting Paths in Action**



### Proof.

- $\Rightarrow$  If M is maximum there is no augmenting path P, because we could switch matching and non-matching edges along P. This gives matching  $M' = M \oplus P$  with larger cardinality.
- $\Leftarrow$  Suppose there is a matching M' with larger cardinality. Consider the graph H with edge-set  $M' \oplus M$  (i.e., only edges that are in either M or M' but not in both).

Each vertex can be incident to at most two edges (one from M and one from M'). Hence, the connected components are alternating cycles or alternating path.

As |M'| > |M| there is one connected component that is a path P for which both endpoints are incident to edges from M'. P is an alternating path.

### Algorithmic idea:

As long as you find an augmenting path augment your matching using this path. When you arrive at a matching for which no augmenting path exists you have a maximum matching.

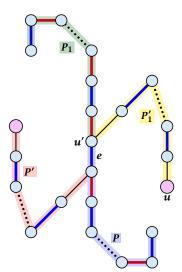
### Theorem 2

Let G be a graph, M a matching in G, and let u be a free vertex  $w.r.t.\ M$ . Further let P denote an augmenting path  $w.r.t.\ M$  and let  $M' = M \oplus P$  denote the matching resulting from augmenting M with P. If there was no augmenting path starting at u in M then there is no augmenting path starting at u in M'.

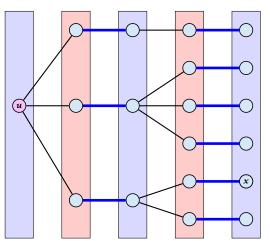
The above theorem allows for an easier implementation of an augmenting path algorithm. Once we checked for augmenting paths starting from u we don't have to check for such paths in future rounds.

### **Proof**

- Assume there is an augmenting path P' w.r.t. M' starting at u.
- If P' and P are node-disjoint, P' is also augmenting path w.r.t. M (∮).
- ▶ Let u' be the first node on P' that is in P, and let e be the matching edge from M' incident to u'.
- u' splits P into two parts one of which does not contain e. Call this part P<sub>1</sub>. Denote the sub-path of P' from u to u' with P'<sub>1</sub>.
- $P_1 \circ P_1'$  is augmenting path in M (3).



### Construct an alternating tree.

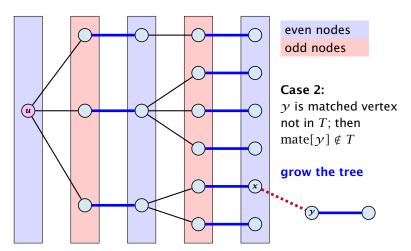


even nodes odd nodes

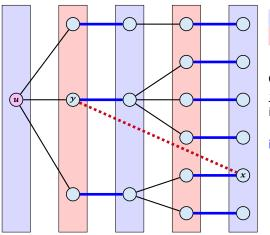
Case 1: y is free vertex not contained in T

you found alternating path

### Construct an alternating tree.



### Construct an alternating tree.

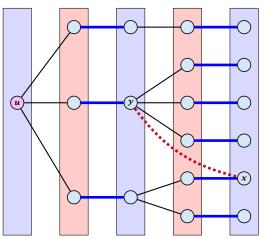


even nodes odd nodes

Case 3: y is already contained in T as an odd vertex

ignore successor y

### Construct an alternating tree.



even nodes odd nodes

### Case 4:

y is already contained in T as an even vertex

can't ignore y

does not happen in bipartite graphs

```
Algorithm 23 BiMatch(G, match)
 1: for x \in V do mate[x] \leftarrow 0:
2: r \leftarrow 0; free \leftarrow n;
 3: while free \ge 1 and r < n do
                                                           graph G = (S \cup S', E)
 4:
    r \leftarrow r + 1
 5: if mate[r] = 0 then
           for i = 1 to n do parent[i'] \leftarrow 0
6:
 7:
           Q \leftarrow \emptyset; Q. append(r); aug \leftarrow false;
 8:
       while aug = false and Q \neq \emptyset do
              x \leftarrow Q. dequeue():
9:
10:
               for \gamma \in A_{\gamma} do
11:
                  if mate[y] = 0 then
12:
                      augm(mate, parent, y);
13:
                      aug ← true;
14:
                      free \leftarrow free - 1;
15.
                  else
16:
                      if parent[y] = 0 then
17:
                          parent[v] \leftarrow x:
                                                        The lecture version of the slides
                          Q. enqueue(mate[y]);
18:
```

 $S = \{1, ..., n\}$  $S' = \{1', \dots, n'\}$ 

contains a step-by-step explana-

tion of the algorithm.